

St. Kateri Tekakwitha CS Implications

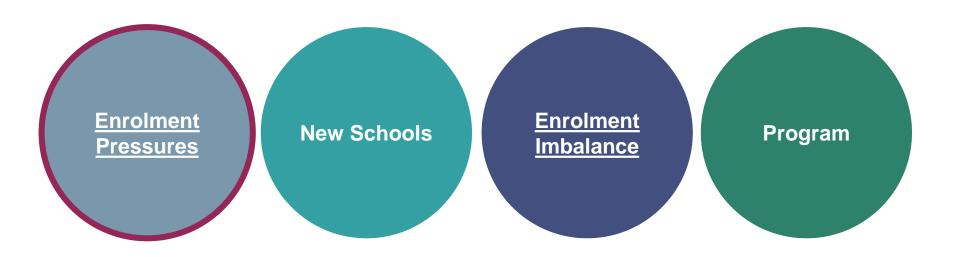
**Durham Catholic District School Board** 



The material that is being presented is based on options that the Board of Trustees agreed to have staff take to the community for input. These are <u>not</u> the final recommendations, but are intend to provide potential options for your input and feedback. The committee, made up of various board staff, school principals and a school council representative from each school, will review the feedback and prepare final recommendations, which will be brought back to all of Oshawa via a virtual meeting on May 4<sup>th</sup>, 2023.

## Why an Attendance Area Review?





## **CURRENT SITUATION: 2022 Enrolments**

#### Oshawa



2022 Enrolments (October headcounts)													
School	OTG	JK	SK	Gr1	Gr2	Gr3	Gr4	Gr5	Gr6	Gr7	Gr8	Total	Utilization
Good Shepherd C.S. 1	173	22	25	19	29	15	21	26	17	26	19	219	127%
Holy Family C.S. <sub>1</sub>	205	16	17	10	5	12	12	8	16	11	18	125	61%
Msgr. Philip Coffey C.S.	277	47	35	27	41	29	29	33	44	0	1	286	103%
Msgr. John Pereyma ICS	138	0	0	0	0	0	0	0	0	88	92	180	130%
Sir Albert Love C.S.	291	36	34	32	34	29	20	27	28	23	31	294	101%
St. Anne C.S.	412	70	87	65	87	78	72	74	56	74	60	723	175%
*St. Christopher C.S.	346	51	57	46	59	56	52	57	51	50	62	541	156%
St. Hedwig C.S.	159	19	13	20	16	16	12	11	12	0	0	119	75%
St. John Bosco C.S.	398	20	41	33	48	41	40	54	36	60	57	430	108%
St. John XXIII C.S.	314	29	31	34	27	31	26	28	27	0	0	233	74%
St. Joseph C.S.	395	49	56	51	54	58	56	37	65	54	58	538	136%
*St. Kateri Tekakwitha C.S.	372	34	45	55	69	82	72	74	49	60	63	603	162%
*St. Thomas Aquinas C.S.	360	34	46	43	48	53	46	38	33	12	12	365	101%
Total	3,840	427	487	435	517	500	458	467	434	458	473	4,656	121%

<sup>\*</sup> Currently Dual Track Schools

<sup>1</sup> Schools are included in the analysis because they have enrolment that feed into the secondary schools in Oshawa. However, they are not part of the elementary component of this analysis

2022 Enrolments (October headcounts)												
School	OTG	Gr9	Gr10	Gr11	Gr12	Total	Utilization					
Msgr. John Pereyma C.S.S.	585	106	105	78	94	383	65%					
Msgr. Paul Dwyer C.H.S.	811	265	257	206	255	983	121%					
Total	1,396	371	362	284	349	1,366	98%					

## Enrolment Breakdown: 2022 Enrolments By Program

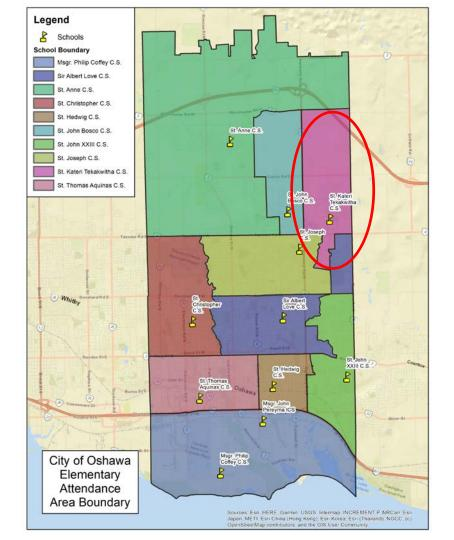
#### Oshawa



2022 Enrolments (October headcounts)												
School	OTG	Total RT	Total FI	Total Enrolment		Utilization with FI	Utilization without FI					
Good Shepherd C.S. 1	173	219	0	219		127%	127%					
Holy Family C.S. <sub>1</sub>	205	125	0	125		61%	61%					
Msgr. Philip Coffey C.S.	277	286	0	286		103%	103%					
Msgr. John Pereyma ICS	138	180	0	180		130%	130%					
Sir Albert Love C.S.	291	294	0	294		101%	101%					
St. Anne C.S.	412	723	0	723		175%	175%					
*St. Christopher C.S.	346	383	158	541		156%	111%					
St. Hedwig C.S.	159	119	0	119		75%	75%					
St. John Bosco C.S.	398	430	0	430		108%	108%					
St. John XXIII C.S.	314	233	0	233		74%	74%					
St. Joseph C.S.	395	538	0	538		136%	136%					
*St. Kateri Tekakwitha C.S.	372	356	247	603		162%	96%					
*St. Thomas Aquinas C.S.	360	233	132	365		101%	65%					
Total	3,840	4,119	537	4,656		121%	107%					

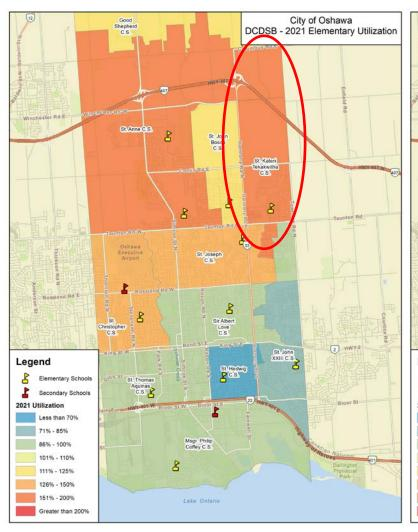
<sup>\*</sup> Currently Dual Track Schools

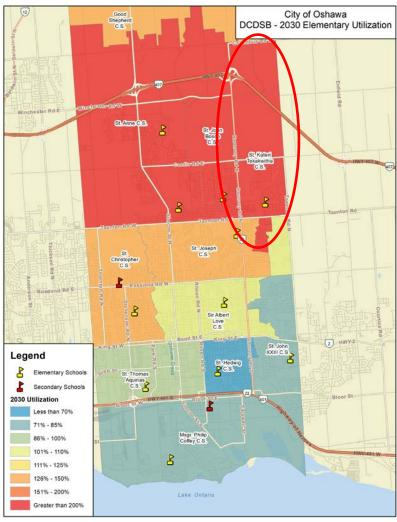
<sup>1</sup> Schools are included in the analysis because they have enrolment that feed into the secondary schools in Oshawa. However, they are not part of the elementary component of this analysis





Map of Existing
Attendance
Boundaries Oshawa







# School Utilizations

## Preliminary Options for Discussion: Oshawa Wide

## 1. School Boundary Changes



## 2. Grade Structure Changes (Grade 7-12 School)

- New Msgr. Paul Dwyer Secondary School approved as a grade 7-12 school and Msgr. Pereyma secondary school is an existing grade 7 to 12 secondary school in south Oshawa.
- Which schools in North Oshawa should send their Grade 7/8's to the new grade 7-12 Msgr. Paul Dwyer SS?

Regular Track						French Immersion											
	With	1 7/8s	With 7/8s Removed						With 7/8s Removed								
		2022		Enrolment		Utilization					2022	Enrolment		Utilization			
		Status									Status						
School	OTG	Quo	2022/2023	2026/2027	2031/2032	2022/2023	2026/2027	2031/2032	School	OTG	Quo	2022/2023	2026/2027	2031/2032	2022/2023	2026/2027	2031/2032
St Anne C.S.	596	175%	589	621	675	99%	104%	113%	St. Christopher C.S.	346	156%	503	388	384	145%	112%	111%
St. John Bosco C.S.	398	108%	308	491	711	77%	123%	179%	St. Kateri Tekakwitha C.S.	372	162%	557	714	958	150%	192%	257%
St. Kateri Tekakwitha C.S.	372	162%	536	688	902	144%	185%	242%	St. Thomas Aquinas C.S.	360	101%	341	343	344	95%	95%	96%
Total	1,366	129%	1,433	1,800	2,288	105%	132%	167%	Total	1,078	140%	1,401	1,445	1,686	130%	134%	156%

#### 3. French Immersion (FI) Program:

#### Options:

- Status Quo
- A new single-track elementary FI school \_\_the existing Msgr. Paul Dwyer C.H.S (or other suitable building).
- Two single-track FI schools in the City of Oshawa (e.g Closed Father Venini and St. Thomas Aquinas). All English enrolment removed from St. Thomas to surrounding schools (St. Hedwig and/or St. Christopher).
- One single track FI facility (e.g. Closed Father Venini) and one dual track FI facility (e.g. existing St. Thomas Aquinas). Some English enrolment moved from St. Thomas to St. Hedwig

# Scenarios Involving St. Kateri Tekakwitha CS

FI Option 1: One Single-Track French Immersion School at Old Msgr. Paul Dwyer Facility (or other vacant site)

> 1. Assign <u>all</u> French Immersion students (~537) to new Single-Track French Immersion school at the Old Dwyer facility.

> > 2022

Status Quo

156%

162%

101%

140%

2022/2023

383

356

233

537

1,509

**OTG** 

346

372

360

600

1,678

School

St. Christopher C.S.

St. Kateri Tekakwitha C.S.

St. Thomas Aguinas C.S.

ST-FI at Old Msgr. Dwyer CHS

**Elementary Total** 

**Enrolment** 

2026/2027

338

547

228

548

1,661

2031/2032

343

747

243

558

1.890

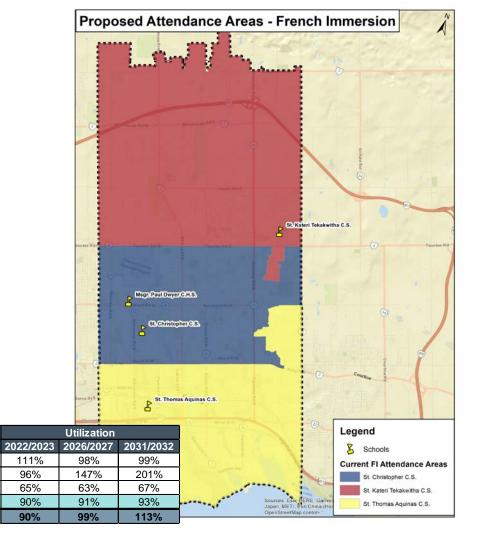
111%

96%

65%

90%

90%



## FI Option 2: <u>Two</u> Single-Track French Immersion Schools at Father J. Venini CS and St. Thomas Aquinas CS

- Assign St. Kateri Tekakwitha students (~245) and St. Christopher CS students (~40) to Father Venini CS
- Assign students from St. Christopher CS to St. Thomas Aguinas CS (~120) and keep existing St. Thomas Aguinas FI students (~130) at the school

OTG

346

159

372

360

277

1.514

School

St. Christopher C.S.

St. Hedwig C.S.

St. Kateri Tekakwitha C.S.

St. Thomas Aguinas C.S. ST-FI

Father J. Venini ST-FI

**Elementary Total** 

2022

156%

75%

162%

101%

132%

512

223

356

251

286

1.628

Enrolment

465

195

547

239

308

1.754

478

189

747

218

340

1.971

148%

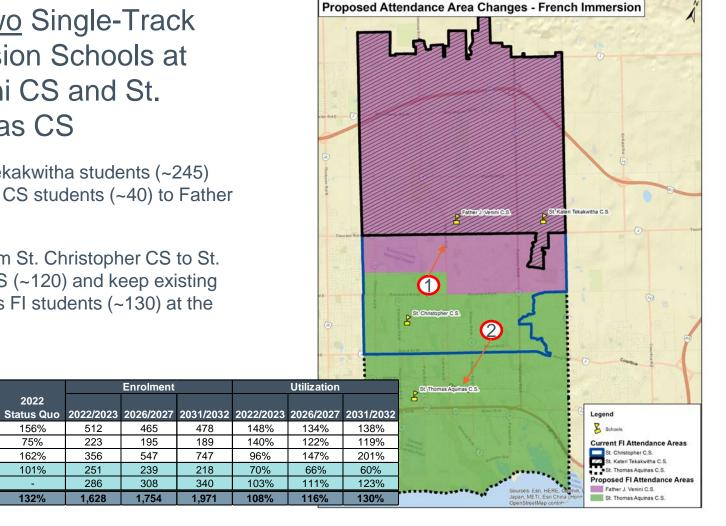
140%

96%

70%

103%

108%



## 7/8 Option 1:





		2022		Enrolment		Utilization			
	OTG	Status	2022/2023	2026/2027	2031/2032	2022/2023	2026/2027	2031/2032	
New Msgr. Paul Dwyer CHS Site		-	194	257	318	78%	103%	127%	
St. John Bosco C.S.	398	108%	313	491	711	79%	123%	179%	
St. Kateri Tekakwitha C.S.	372	162%	526	720	969	141%	193%	261%	
Total	1,020	134%	1,033	1,467	1,999	101%	144%	196%	

Note: This only includes regular-track grade 7s and 8s from St. Kateri Tekakwitha CS.

## Implications for St. Kateri Community



## French Immersion/Regular Track Options

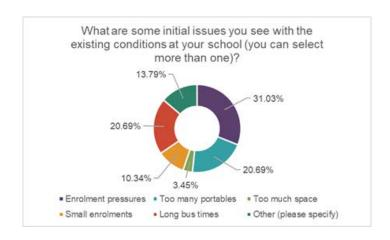
- French Immersion Option 1 changes St.
   Kateri Tekakwitha CS to a full regular-track
   school and reduces enrolment pressures
   (~247 students to new FI program at old
   Msgr. Paul Dwyer CHS) at St. Kateri
   Tekakwitha CS.
- French Immersion/Regular Track Options 2A, 2B, and 3 changes St. Kateri Tekakwitha to a regular-track school and sends current St. Kateri Tekakwitha French Immersion students to Father J. Venini (~247).

#### 7/8 Options

7/8 Option 1 sends all regular track grade 7 and 8 students from St. Kateri Tekakwitha CS to the new Msgr. Paul Dwyer CHS (~75).

## What We've Heard from the Oshawa Community

- Preference for Single-Track French Immersion
- Preference for 2 French Immersion facilities
- A need for enrolment pressure reduction
- Keeping communities together
- Concern for long travel times



What are some of the positive aspects of your school you would want to retain through this review?

Repeated Themes:

Community feel, School size, Good Teachers

# **Communication Protocol**

- Phone line, email and online feedback form will be checked frequently
- Regular updates will be made to the website

**Dedicated phone line:** 

(905) 576-6150 Ext. 42252

Website:

www.dcdsb.ca/boundaryreviews

**Email address:** 

planning@dcdsb.ca

**Online Feedback Form:** 

**QR Code** 

