

ECONOMISTS LTD.

DURHAM CATHOLIC DISTRICT SCHOOL BOARD Learning and Living in Faith

Oshawa Attendance Area Review: St. Joseph CES Implications

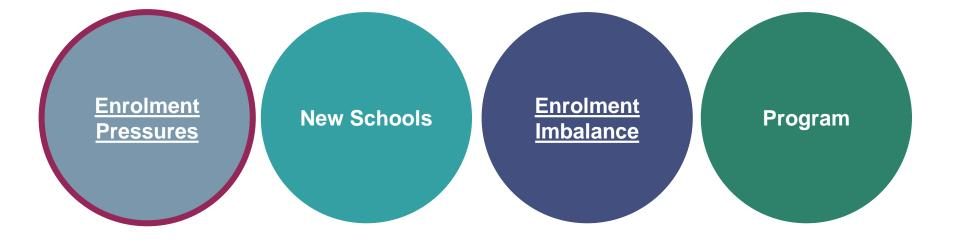
Durham Catholic District School Board

2023



The material that is being presented is based on options that the Board of Trustees agreed to have staff take to the community for input. These are <u>not</u> the final recommendations, but are intend to provide potential options for your input and feedback. The committee, made up of various board staff, school principals and a school council representative from each school, will review the feedback and prepare final recommendations, which will be brought back to all of Oshawa via a virtual meeting on May 4th, 2023.

Why an Attendance Area Review?



CURRENT SITUATION: 2022 Enrolments



Oshawa

2022 Enrolments (October headcounts)													
School	OTG	JK	SK	Gr1	Gr2	Gr3	Gr4	Gr5	Gr6	Gr7	Gr8	Total	Utilization
Good Shepherd C.S. 1	173	22	25	19	29	15	21	26	17	26	19	219	127%
Holy Family C.S.1	205	16	17	10	5	12	12	8	16	11	18	125	61%
Msgr. Philip Coffey C.S.	277	47	35	27	41	29	29	33	44	0	1	286	103%
Msgr. John Pereyma ICS	138	0	0	0	0	0	0	0	0	88	92	180	130%
Sir Albert Love C.S.	291	36	34	32	34	29	20	27	28	23	31	294	101%
St. Anne C.S.	412	70	87	65	87	78	72	74	56	74	60	723	175%
*St. Christopher C.S.	346	51	57	46	59	56	52	57	51	50	62	541	156%
St. Hedwig C.S.	159	19	13	20	16	16	12	11	12	0	0	119	75%
St. John Bosco C.S.	398	20	41	33	48	41	40	54	36	60	57	430	108%
St. John XXIII C.S.	314	29	31	34	27	31	26	28	27	0	0	233	74%
St. Joseph C.S.	395	49	56	51	54	58	56	37	65	54	58	538	136%
St. Kateri Tekakwitha C.S.	312	34	45	55	69	82	12	74	49	60	63	603	162%
*St. Thomas Aquinas C.S.	360	34	46	43	48	53	46	38	33	12	12	365	101%
Total	3,840	427	487	435	517	500	458	467	434	458	473	4,656	121%

* Currently Dual Track Schools

1 Schools are included in the analysis because they have enrolment that feed into the secondary schools in Oshawa. However, they are not part

of the elementary component of this analysis

2022 Enrolments (October headcounts)												
School OTG Gr9 Gr10 Gr11 Gr12 Total U												
Msgr. John Pereyma C.S.S.	585	106	105	78	94	383	65%					
Msgr. Paul Dwyer C.H.S.	811	265	257	206	255	983	121%					
Total	1,396	371	362	284	349	1,366	98%					

Enrolment Breakdown: 2022 Enrolments By Program

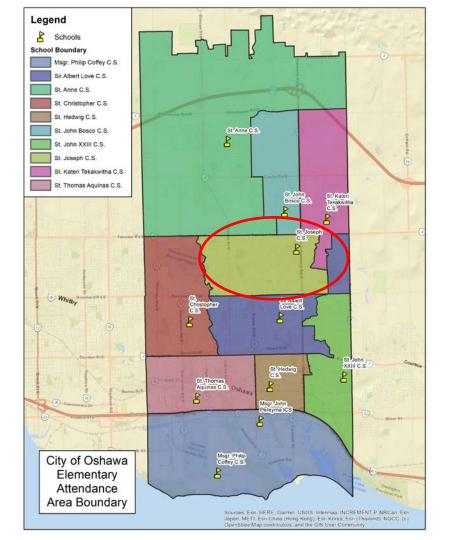




2022 Enrolments (October headcounts)													
				Total		Utilization	Utilization						
School	OTG	Total RT	Total FI	Enrolment		with FI	without FI						
Good Shepherd C.S. 1	173	219	0	219		127%	127%						
Holy Family C.S.1	205	125	0	125		61%	61%						
Msgr. Philip Coffey C.S.	277	286	0	286		103%	103%						
Msgr. John Pereyma ICS	138	180	0	180		130%	130%						
Sir Albert Love C.S.	291	294	0	294		101%	101%						
St. Anne C.S.	412	723	0	723		175%	175%						
*St. Christopher C.S.	346	383	158	541		156%	111%						
St. Hedwig C.S.	159	119	0	119		75%	75%						
St. John Bosco C.S.	398	430	0	430		108%	108%						
St. John XXIII C.S.	314	233	0	233		74%	74%						
St. Joseph C.S.	395	538	0	538		136%	136%						
*St. Kateri Tekakwitha C.S.	372	356	247	603		162%	96%						
*St. Thomas Aquinas C.S.	360	233	132	365		101%	65%						
Total	3,840	4,119	537	4,656		121%	107%						

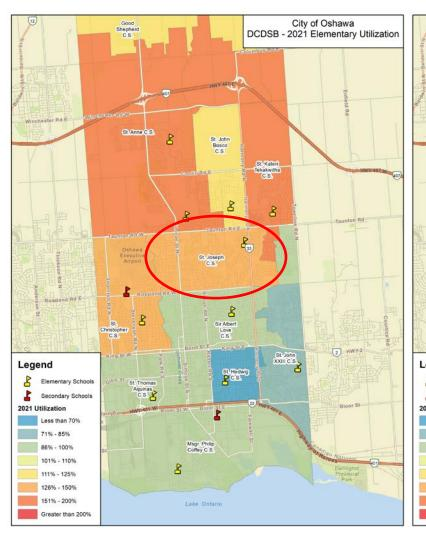
* Currently Dual Track Schools

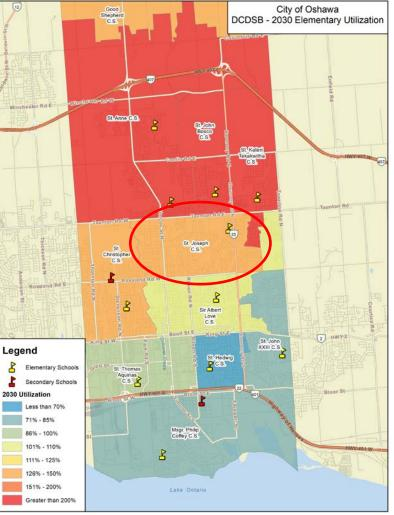
1 Schools are included in the analysis because they have enrolment that feed into the secondary schools in Oshawa. However, they are not part of the elementary component of this analysis



Map of Existing Attendance Boundaries -Oshawa







School Utilizations

Preliminary Options for Discussion: Oshawa Wide 1. <u>School Boundary Changes</u>



2. Grade Structure Changes (Grade 7-12 School)

- New Msgr. Paul Dwyer Secondary School approved as a grade 7-12 school and Msgr. Pereyma secondary school is an existing grade 7 to 12 secondary school in south Oshawa.
- Which schools in North Oshawa should send their Grade 7/8's to the new grade 7-12 Msgr. Paul Dwyer SS?

Regular Track							French Immersion										
With 7/8s With 7/8s Removed								With	With 7/8s With 7/8s Removed								
		2022 Enrolment		Utilization				2022		Enrolment			Utilization				
		Status									Status						
School	OTG	Quo	2022/2023	2026/2027	2031/2032	2022/2023	2026/2027	2031/2032	School	OTG	Quo	2022/2023	2026/2027	2031/2032	2022/2023	2026/2027	2031/2032
St Anne C.S.	596	175%	589	621	675	99%	104%	113%	St. Christopher C.S.	346	156%	503	388	384	145%	112%	111%
St. John Bosco C.S.	398	108%	308	491	711	77%	123%	179%	St. Kateri Tekakwitha C.S.	372	162%	557	714	958	150%	192%	257%
St. Kateri Tekakwitha C.S.	372	162%	536	688	902	144%	185%	242%	St. Thomas Aquinas C.S.	360	101%	341	343	344	95%	95%	96%
Total	1,366	129%	1,433	1,800	2,288	105%	132%	167%	Total	1,078	140%	1,401	1,445	1,686	130%	134%	156%

3. French Immersion (FI) Program:

Options:

- Status Quo
- <u>A new single-track elementary FI school __the existing Msgr. Paul Dwyer C.H.S (or other suitable building).</u>
- Two single-track FI schools in the City of Oshawa (e.g Closed Father Venini and St. Thomas Aquinas). All English enrolment removed from St. Thomas to surrounding schools (St. Hedwig and/or St. Christopher).
- One single track FI facility (e.g. Closed Father Venini) and one dual track FI facility (e.g. existing St. Thomas Aquinas). Some English enrolment moved from St. Thomas to St. Hedwig

Scenarios Involving St. Joseph CS

RT Option 1: Sir Albert Love CS, St. Joseph CS, and St. John XXIII CS

- 1. Assign students (Area 1) from St. Joseph to Sir Albert Love (walkers – pink represents SAL walking web ~95 students).
- 2. Assign Sir Albert Love satellite area (Area 2) to St. John XXIII ~81 students.

School Sir Albert Love C.S.

St. John XXIII C.S.

St. Joseph C.S.

Total

2022 Status

Quo

101%

74%

136%

107%

308

314

443

1.065

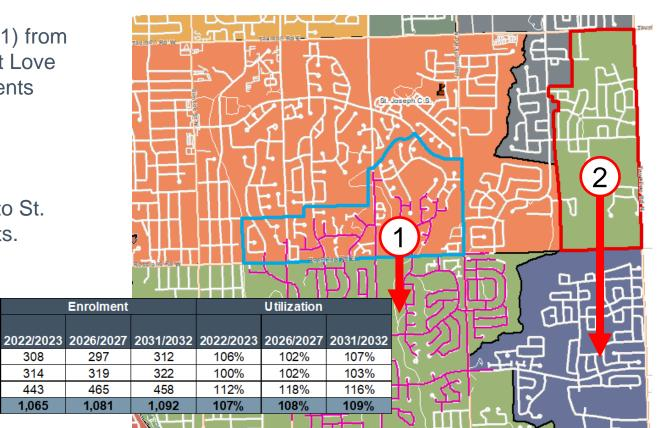
OTG

291

314

395

1.000



RT Option 2: Sir Albert Love CS, St. Joseph CS, and St. **Christopher CS**

Enrolment

284

378

438

1.100

296

387

429

1.113

102%

121%

106%

110%

- 1. Assign students (Area 1) from St. Joseph to Sir Albert Love (walkers – pink represents SAL walking web ~100 students).
- 2. Assign Sir Albert Love satellite area (Area 2) to St. John XXIII ~70 students.
- 3. Assign students west of Simcoe Street from Sir Albert Love (~10) and St. Joseph (~25) boundaries to St. Christopher (as part of FI strategy).

2022

101%

156%

136%

105%

298

418

418

1.134

OTG

291

346

395

1.032

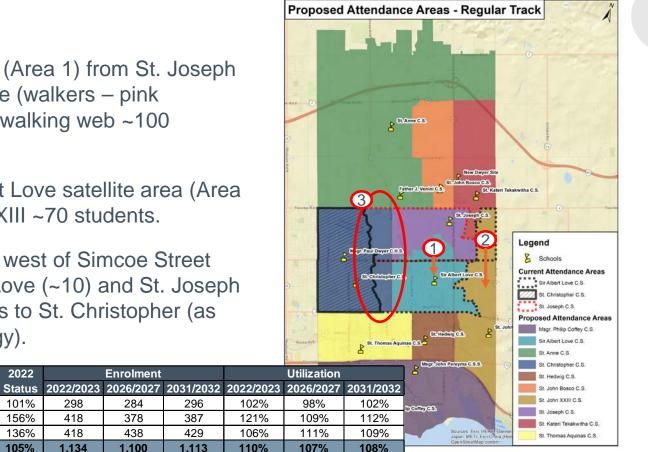
School

Sir Albert Love C.S.

St. Christopher C.S.

St. Joseph C.S.

Elementary Total



Implications for St. Joseph Community



RT Option 1: Sir Albert Love CS, St. Joseph CS and St. John XXIII CS Boundary Changes

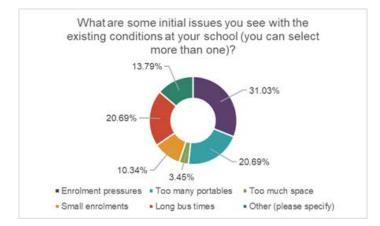
• Current St. Joseph CS students within the Sir Albert Love CS walking web join Sir Albert Love CS community. Reduces enrolment pressures at St. Joseph.

RT Option 2: Sir Albert Love CS, St. Joseph CS, and St. Christopher CS Boundary Changes

- Reduces enrolment pressures at Sir Albert
- Contingent on St. Christopher CS becoming a Regular Track school.

What We've Heard from the Oshawa Community

- Preference for Single-Track French Immersion
- Preference for 2 French Immersion facilities
- A need for enrolment pressure reduction
- Keeping communities together
- Concern for long travel times



What are some of the positive aspects of your school you would want to retain through this review? Repeated Themes: Community feel, School size, Good Teachers



Communication Protocol


- Phone line, email and online feedback form will be checked frequently
- Regular updates will be made to the website

Dedicated phone line: (905) 576-6150 Ext. 42252

Online Feedback Form: QR Code

Website: www.dcdsb.ca/boundaryreviews

Email address: planning@dcdsb.ca



Listening, Learning, and Living in Faith