

St. Anne CES Implications

**Durham Catholic District School Board** 



The material that is being presented is based on options that the Board of Trustees agreed to have staff take to the community for input. These are <u>not</u> the final recommendations, but are intend to provide potential options for your input and feedback. The committee, made up of various board staff, school principals and a school council representative from each school, will review the feedback and prepare final recommendations, which will be brought back to all of Oshawa via a virtual meeting on May 4<sup>th</sup>, 2023.

## Why an Attendance Area Review?





### **CURRENT SITUATION: 2022 Enrolments**

#### Oshawa



| 2022 Enrolments (October headcounts) |       |     |     |     |     |     |     |     |     |     |     |       |             |
|--------------------------------------|-------|-----|-----|-----|-----|-----|-----|-----|-----|-----|-----|-------|-------------|
| School                               | OTG   | JK  | SK  | Gr1 | Gr2 | Gr3 | Gr4 | Gr5 | Gr6 | Gr7 | Gr8 | Total | Utilization |
| Good Shepherd C.S. 1                 | 173   | 22  | 25  | 19  | 29  | 15  | 21  | 26  | 17  | 26  | 19  | 219   | 127%        |
| Holy Family C.S. <sub>1</sub>        | 205   | 16  | 17  | 10  | 5   | 12  | 12  | 8   | 16  | 11  | 18  | 125   | 61%         |
| Msgr. Philip Coffey C.S.             | 277   | 47  | 35  | 27  | 41  | 29  | 29  | 33  | 44  | 0   | 1   | 286   | 103%        |
| Msgr. John Pereyma ICS               | 138   | 0   | 0   | 0   | 0   | 0   | 0   | 0   | 0   | 88  | 92  | 180   | 130%        |
| Sir Albert Love C.S.                 | 291   | 36  | 34  | 32  | 34  | 29  | 20  | 27  | 28  | 23  | 31  | 294   | 101%        |
| St. Anne C.S.                        | 412   | 70  | 87  | 65  | 87  | 78  | 72  | 74  | 56  | 74  | 60  | 723   | 175%        |
| *St. Christopher C.S.                | 346   | 51  | 57  | 46  | 59  | 56  | 52  | 57  | 51  | 50  | 62  | 541   | 156%        |
| St. Hedwig C.S.                      | 159   | 19  | 13  | 20  | 16  | 16  | 12  | 11  | 12  | 0   | 0   | 119   | 75%         |
| St. John Bosco C.S.                  | 398   | 20  | 41  | 33  | 48  | 41  | 40  | 54  | 36  | 60  | 57  | 430   | 108%        |
| St. John XXIII C.S.                  | 314   | 29  | 31  | 34  | 27  | 31  | 26  | 28  | 27  | 0   | 0   | 233   | 74%         |
| St. Joseph C.S.                      | 395   | 49  | 56  | 51  | 54  | 58  | 56  | 37  | 65  | 54  | 58  | 538   | 136%        |
| *St. Kateri Tekakwitha C.S.          | 372   | 34  | 45  | 55  | 69  | 82  | 72  | 74  | 49  | 60  | 63  | 603   | 162%        |
| *St. Thomas Aquinas C.S.             | 360   | 34  | 46  | 43  | 48  | 53  | 46  | 38  | 33  | 12  | 12  | 365   | 101%        |
| Total                                | 3,840 | 427 | 487 | 435 | 517 | 500 | 458 | 467 | 434 | 458 | 473 | 4,656 | 121%        |

<sup>\*</sup> Currently Dual Track Schools

<sup>1</sup> Schools are included in the analysis because they have enrolment that feed into the secondary schools in Oshawa. However, they are not part of the elementary component of this analysis

| 2022 Enrolments (October headcounts) |       |     |      |      |      |       |             |  |  |  |  |  |
|--------------------------------------|-------|-----|------|------|------|-------|-------------|--|--|--|--|--|
| School                               | OTG   | Gr9 | Gr10 | Gr11 | Gr12 | Total | Utilization |  |  |  |  |  |
| Msgr. John Pereyma C.S.S.            | 585   | 106 | 105  | 78   | 94   | 383   | 65%         |  |  |  |  |  |
| Msgr. Paul Dwyer C.H.S.              | 811   | 265 | 257  | 206  | 255  | 983   | 121%        |  |  |  |  |  |
| Total                                | 1,396 | 371 | 362  | 284  | 349  | 1,366 | 98%         |  |  |  |  |  |

## Enrolment Breakdown: 2022 Enrolments By Program

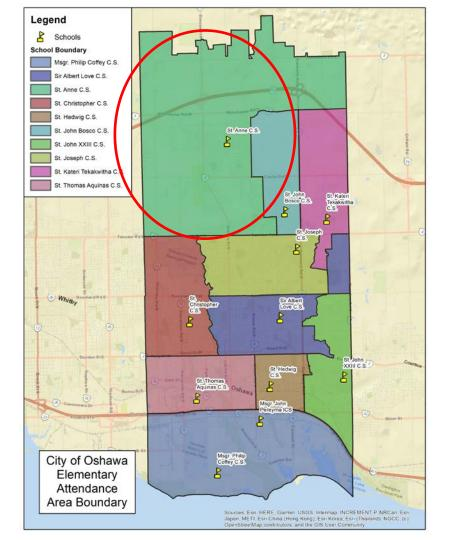
#### Oshawa



| 2022 Enrolments (October headcounts) |       |          |          |                    |  |                        |                           |  |  |  |  |
|--------------------------------------|-------|----------|----------|--------------------|--|------------------------|---------------------------|--|--|--|--|
| School                               | OTG   | Total RT | Total FI | Total<br>Enrolment |  | Utilization<br>with FI | Utilization<br>without FI |  |  |  |  |
| Good Shepherd C.S. 1                 | 173   | 219      | 0        | 219                |  | 127%                   | 127%                      |  |  |  |  |
| Holy Family C.S. <sub>1</sub>        | 205   | 125      | 0        | 125                |  | 61%                    | 61%                       |  |  |  |  |
| Msgr. Philip Coffey C.S.             | 277   | 286      | 0        | 286                |  | 103%                   | 103%                      |  |  |  |  |
| Msgr. John Pereyma ICS               | 138   | 180      | 0        | 180                |  | 130%                   | 130%                      |  |  |  |  |
| Sir Albert Love C.S.                 | 291   | 294      | 0        | 294                |  | 101%                   | 101%                      |  |  |  |  |
| St. Anne C.S.                        | 412   | 723      | 0        | 723                |  | 175%                   | 175%                      |  |  |  |  |
| *St. Christopher C.S.                | 346   | 383      | 158      | 541                |  | 156%                   | 111%                      |  |  |  |  |
| St. Hedwig C.S.                      | 159   | 119      | 0        | 119                |  | 75%                    | 75%                       |  |  |  |  |
| St. John Bosco C.S.                  | 398   | 430      | 0        | 430                |  | 108%                   | 108%                      |  |  |  |  |
| St. John XXIII C.S.                  | 314   | 233      | 0        | 233                |  | 74%                    | 74%                       |  |  |  |  |
| St. Joseph C.S.                      | 395   | 538      | 0        | 538                |  | 136%                   | 136%                      |  |  |  |  |
| *St. Kateri Tekakwitha C.S.          | 372   | 356      | 247      | 603                |  | 162%                   | 96%                       |  |  |  |  |
| *St. Thomas Aquinas C.S.             | 360   | 233      | 132      | 365                |  | 101%                   | 65%                       |  |  |  |  |
| Total                                | 3,840 | 4,119    | 537      | 4,656              |  | 121%                   | 107%                      |  |  |  |  |

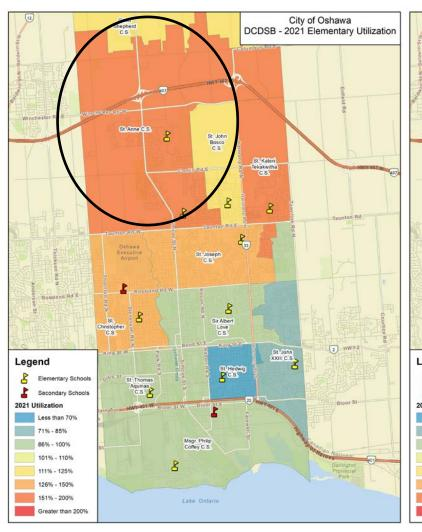
<sup>\*</sup> Currently Dual Track Schools

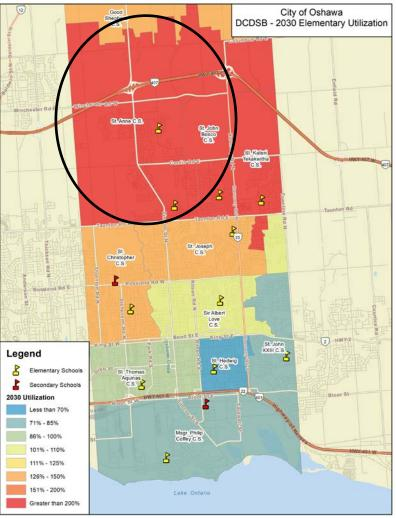
<sup>1</sup> Schools are included in the analysis because they have enrolment that feed into the secondary schools in Oshawa. However, they are not part of the elementary component of this analysis





Map of Existing
Attendance
Boundaries Oshawa







# School Utilizations

## Preliminary Options for Discussion: Oshawa Wide

### 1. School Boundary Changes



### 2. Grade Structure Changes (Grade 7-12 School)

- New Msgr. Paul Dwyer Secondary School approved as a grade 7-12 school and Msgr. Pereyma secondary school is an existing grade 7 to 12 secondary school in south Oshawa.
- Which schools in North Oshawa should send their Grade 7/8's to the new grade 7-12 Msgr. Paul Dwyer SS?

| Regular Track              |       |        |                   |           |           | French Immersion |             |           |                            |       |                   |           |           |           |             |           |           |  |
|----------------------------|-------|--------|-------------------|-----------|-----------|------------------|-------------|-----------|----------------------------|-------|-------------------|-----------|-----------|-----------|-------------|-----------|-----------|--|
|                            | With  | 1 7/8s | With 7/8s Removed |           |           |                  |             |           | With                       | 7/8s  | With 7/8s Removed |           |           |           |             |           |           |  |
|                            |       | 2022   |                   | Enrolment |           |                  | Utilization |           |                            |       | 2022              |           | Enrolment |           | Utilization |           |           |  |
|                            |       | Status |                   |           |           |                  |             |           |                            |       | Status            |           |           |           |             |           |           |  |
| School                     | OTG   | Quo    | 2022/2023         | 2026/2027 | 2031/2032 | 2022/2023        | 2026/2027   | 2031/2032 | School                     | OTG   | Quo               | 2022/2023 | 2026/2027 | 2031/2032 | 2022/2023   | 2026/2027 | 2031/2032 |  |
| St Anne C.S.               | 596   | 175%   | 589               | 621       | 675       | 99%              | 104%        | 113%      | St. Christopher C.S.       | 346   | 156%              | 503       | 388       | 384       | 145%        | 112%      | 111%      |  |
| St. John Bosco C.S.        | 398   | 108%   | 308               | 491       | 711       | 77%              | 123%        | 179%      | St. Kateri Tekakwitha C.S. | 372   | 162%              | 557       | 714       | 958       | 150%        | 192%      | 257%      |  |
| St. Kateri Tekakwitha C.S. | 372   | 162%   | 536               | 688       | 902       | 144%             | 185%        | 242%      | St. Thomas Aquinas C.S.    | 360   | 101%              | 341       | 343       | 344       | 95%         | 95%       | 96%       |  |
| Total                      | 1,366 | 129%   | 1,433             | 1,800     | 2,288     | 105%             | 132%        | 167%      | Total                      | 1,078 | 140%              | 1,401     | 1,445     | 1,686     | 130%        | 134%      | 156%      |  |

#### 3. French Immersion (FI) Program:

#### Options:

- Status Quo
- A new single-track elementary FI school \_\_the existing Msgr. Paul Dwyer C.H.S (or other suitable building).
- Two single-track FI schools in the City of Oshawa (e.g Closed Father Venini and St. Thomas Aquinas). All English enrolment removed from St. Thomas to surrounding schools (St. Hedwig and/or St. Christopher).
- One single track FI facility (e.g. Closed Father Venini) and one dual track FI facility (e.g. existing St. Thomas Aquinas). Some English enrolment moved from St. Thomas to St. Hedwig

# Scenarios Involving St. Anne CS

## 7/8 Option 2:





|                               |       | 2022          |       | Enrolment |           | Utilization |           |           |  |
|-------------------------------|-------|---------------|-------|-----------|-----------|-------------|-----------|-----------|--|
|                               | OTG   | Status<br>Quo |       | 2026/2027 | 2031/2032 | 2022/2023   | 2026/2027 | 2031/2032 |  |
| New Msgr. Paul Dwyer CHS Site | 250   | -             | 251   | 268       | 329       | 100%        | 107%      | 132%      |  |
| St. John Bosco C.S.           | 398   | 108%          | 313   | 491       | 711       | 79%         | 123%      | 179%      |  |
| St. Anne C.S.                 | 596   | 121%          | 589   | 621       | 675       | 99%         | 104%      | 113%      |  |
| Total                         | 1,244 | 116%          | 1,153 | 1,380     | 1,715     | 93%         | 111%      | 138%      |  |

## Implications for St. Anne Community

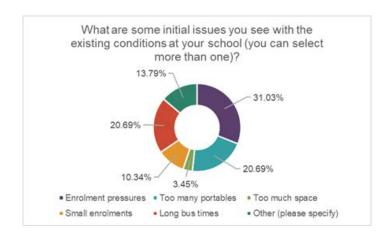


Option 2: Send Grade 7s and 8s from St. John Bosco CS and St. Anne CS to the new 7-12 Msgr. Paul Dwyer CHS site

- St. Anne would become a JK-6 school.
- St. Anne CS would lose ~134 students. This reduces enrolment pressures.

## What We've Heard from the Oshawa Community

- Preference for Single-Track French Immersion
- Preference for 2 French Immersion facilities
- A need for enrolment pressure reduction
- Keeping communities together
- Concern for long travel times



What are some of the positive aspects of your school you would want to retain through this review?

Repeated Themes:

Community feel, School size, Good Teachers

# **Communication Protocol**

- Phone line, email and online feedback form will be checked frequently
- Regular updates will be made to the website

**Dedicated phone line:** 

(905) 576-6150 Ext. 42252

Website:

www.dcdsb.ca/boundaryreviews

**Email address:** 

planning@dcdsb.ca

Online Feedback Form:

**QR** Code

